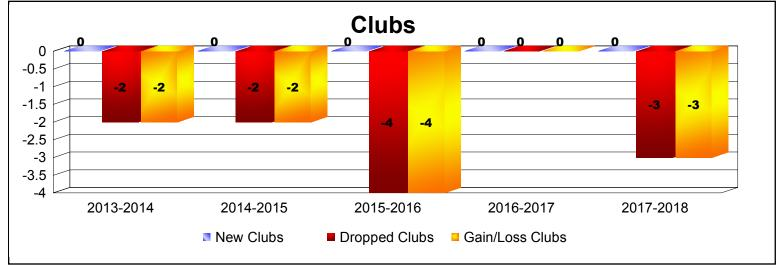
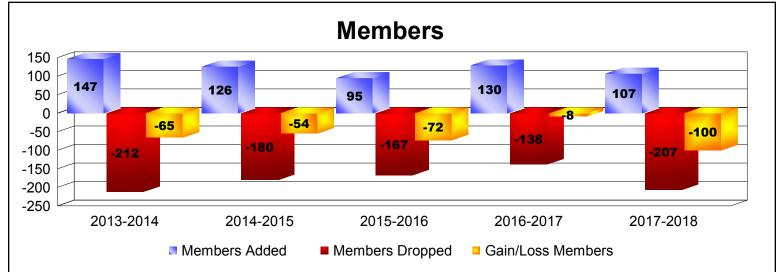
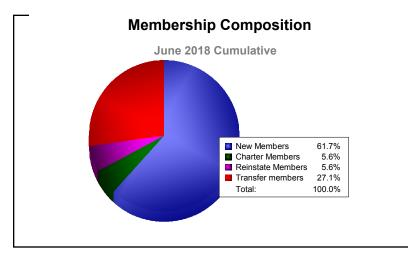
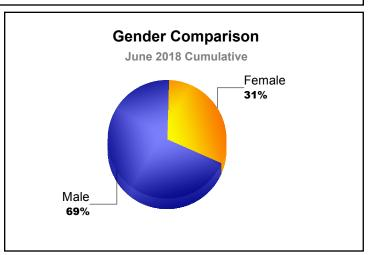
District 26 M6 As of June 2018 Cumulative

Year	New Clubs	Dropped Clubs	Gain/ Loss Clubs	New Members	Charter Members	Reinstate Members	Transfer Members	Total Member Added	Total Members Dropped	Gain/ Loss Members
2013-2014	0	-2	-2	123	1	16	7	147	-212	-65
2014-2015	0	-2	-2	115	0	4	7	126	-180	-54
2015-2016	0	-4	-4	85	1	7	2	95	-167	-72
2016-2017	0	0	0	112	2	5	11	130	-138	-8
2017-2018	0	-3	-3	66	6	6	29	107	-207	-100
Average	0	-2	-2	100	2	8	11	121	-181	-60









MBR0065 Page 1 of 1 8/27/2018 9:24:30AM